SIEMENS

Data sheet 3RV2021-4BA10



Circuit breaker size S0 for motor protection, CLASS 10 A-release 13...20 A N-release 260 A screw terminal Standard switching capacity

product brand name	SIRIUS
product designation	Circuit breaker
design of the product	For motor protection
product type designation	3RV2
General technical data	
size of the circuit-breaker	S0
size of contactor can be combined company-specific	S00, S0
product extension auxiliary switch	Yes
power loss [W] for rated value of the current	
 at AC in hot operating state 	10.5 W
 at AC in hot operating state per pole 	3.5 W
insulation voltage with degree of pollution 3 at AC rated value	690 V
surge voltage resistance rated value	6 kV
maximum permissible voltage for safe isolation in networks with grounded star point	
 between main and auxiliary circuit 	400 V
 between main and auxiliary circuit 	400 V
shock resistance acc. to IEC 60068-2-27	25g / 11 ms
mechanical service life (switching cycles)	
 of the main contacts typical 	100 000
of auxiliary contacts typical	100 000
electrical endurance (switching cycles) typical	100 000
type of protection according to ATEX directive 2014/34/EU	Ex II (2) GD
certificate of suitability according to ATEX directive 2014/34/EU	DMT 02 ATEX F 001
reference code acc. to IEC 81346-2	Q
Ambient conditions	
installation altitude at height above sea level maximum	2 000 m
ambient temperature during operation	-20 +60 °C
ambient temperature during storage	-50 +80 °C
ambient temperature during transport	-50 +80 °C
temperature compensation	-20 +60 °C
relative humidity during operation	10 95 %
Main circuit	
number of poles for main current circuit	3
adjustable current response value current of the	13 20 A

current-dependent overload release	
 operating voltage rated value 	690 V
 operating voltage at AC-3 rated value maximum 	690 V
operating frequency rated value	50 60 Hz
operational current rated value	20 A
operational current at AC-3 at 400 V rated value	20 A
operating power at AC-3	
at 230 V rated value	5 500 W
at 400 V rated value	7 500 W
at 500 V rated value	11 000 W
at 690 V rated value	15 000 W
operating frequency at AC-3 maximum	15 1/h
Auxiliary circuit	
number of NC contacts for auxiliary contacts	0
number of NO contacts for auxiliary contacts	0
number of CO contacts for auxiliary contacts	0
<u> </u>	
Protective and monitoring functions	
product function	Na
ground fault detection	No V
phase failure detection	Yes
trip class	CLASS 10
design of the overload release	thermal
breaking capacity operating short-circuit current (lcs) at AC	
 at 240 V rated value 	100 kA
 at 400 V rated value 	25 kA
 at 500 V rated value 	5 kA
• at 690 V rated value	2 kA
breaking capacity maximum short-circuit current (Icu)	
• at AC at 240 V rated value	100 kA
• at AC at 400 V rated value	55 kA
• at AC at 500 V rated value	10 kA
• at AC at 690 V rated value	4 kA
response value current of instantaneous short-circuit trip unit	260 A
UL/CSA ratings	
full-load current (FLA) for 3-phase AC motor	
at 480 V rated value	20 A
at 600 V rated value	20 A
yielded mechanical performance [hp]	
yleided mechanical performance mpi	
• for single-phase AC motor	
	1.5 hp
• for single-phase AC motor	1.5 hp 3 hp
for single-phase AC motor— at 110/120 V rated value	
 for single-phase AC motor — at 110/120 V rated value — at 230 V rated value 	3 hp
 for single-phase AC motor — at 110/120 V rated value — at 230 V rated value for 3-phase AC motor — at 200/208 V rated value 	3 hp 7.5 hp
 for single-phase AC motor — at 110/120 V rated value — at 230 V rated value for 3-phase AC motor 	3 hp 7.5 hp 5 hp
 for single-phase AC motor — at 110/120 V rated value — at 230 V rated value for 3-phase AC motor — at 200/208 V rated value — at 220/230 V rated value — at 460/480 V rated value 	3 hp 7.5 hp
 for single-phase AC motor — at 110/120 V rated value — at 230 V rated value for 3-phase AC motor — at 200/208 V rated value — at 220/230 V rated value 	3 hp 7.5 hp 5 hp
for single-phase AC motor — at 110/120 V rated value — at 230 V rated value • for 3-phase AC motor — at 200/208 V rated value — at 220/230 V rated value — at 460/480 V rated value Short-circuit protection	3 hp 7.5 hp 5 hp 10 hp
for single-phase AC motor — at 110/120 V rated value — at 230 V rated value • for 3-phase AC motor — at 200/208 V rated value — at 220/230 V rated value — at 460/480 V rated value Short-circuit protection product function short circuit protection design of the short-circuit trip	3 hp 7.5 hp 5 hp 10 hp
for single-phase AC motor — at 110/120 V rated value — at 230 V rated value • for 3-phase AC motor — at 200/208 V rated value — at 220/230 V rated value — at 460/480 V rated value — at 460/480 V rated value Short-circuit protection product function short circuit protection design of the short-circuit trip design of the fuse link for IT network for short-circuit protection of the main circuit	3 hp 7.5 hp 5 hp 10 hp Yes magnetic
for single-phase AC motor — at 110/120 V rated value — at 230 V rated value • for 3-phase AC motor — at 200/208 V rated value — at 220/230 V rated value — at 460/480 V rated value — at 460/480 V rated value Short-circuit protection product function short circuit protection design of the short-circuit trip design of the fuse link for IT network for short-circuit protection of the main circuit • at 400 V	3 hp 7.5 hp 5 hp 10 hp Yes magnetic gL/gG 63 A
for single-phase AC motor — at 110/120 V rated value — at 230 V rated value • for 3-phase AC motor — at 200/208 V rated value — at 220/230 V rated value — at 460/480 V rated value — at 460/480 V rated value Short-circuit protection product function short circuit protection design of the short-circuit trip design of the fuse link for IT network for short-circuit protection of the main circuit • at 400 V • at 500 V	3 hp 7.5 hp 5 hp 10 hp Yes magnetic gL/gG 63 A gL/gG 50 A
for single-phase AC motor — at 110/120 V rated value — at 230 V rated value • for 3-phase AC motor — at 200/208 V rated value — at 220/230 V rated value — at 460/480 V rated value — at 460/480 V rated value Short-circuit protection product function short circuit protection design of the short-circuit trip design of the fuse link for IT network for short-circuit protection of the main circuit • at 400 V • at 500 V • at 690 V	3 hp 7.5 hp 5 hp 10 hp Yes magnetic gL/gG 63 A
for single-phase AC motor — at 110/120 V rated value — at 230 V rated value • for 3-phase AC motor — at 200/208 V rated value — at 220/230 V rated value — at 460/480 V rated value — at 460/480 V rated value Short-circuit protection product function short circuit protection design of the short-circuit trip design of the fuse link for IT network for short-circuit protection of the main circuit • at 400 V • at 500 V • at 690 V Installation/ mounting/ dimensions	3 hp 7.5 hp 5 hp 10 hp Yes magnetic gL/gG 63 A gL/gG 50 A gL/gG 50 A
for single-phase AC motor — at 110/120 V rated value — at 230 V rated value • for 3-phase AC motor — at 200/208 V rated value — at 220/230 V rated value — at 460/480 V rated value — at 460/480 V rated value Short-circuit protection product function short circuit protection design of the short-circuit trip design of the fuse link for IT network for short-circuit protection of the main circuit • at 400 V • at 500 V • at 690 V	3 hp 7.5 hp 5 hp 10 hp Yes magnetic gL/gG 63 A gL/gG 50 A

	according to DIN EN 60715
height	97 mm
width	45 mm
depth	97 mm
required spacing	57 Hilli
• for grounded parts at 400 V	
— downwards	30 mm
— upwards	30 mm
— at the side	9 mm
for live parts at 400 V	3 111111
— downwards	30 mm
— upwards	30 mm
— at the side	9 mm
for grounded parts at 500 V	3 111111
— downwards	30 mm
— upwards	30 mm
— at the side	9 mm
• for live parts at 500 V	
— downwards	30 mm
— upwards	30 mm
— upwards — at the side	9 mm
for grounded parts at 690 V	3 111111
— downwards	50 mm
— upwards	50 mm
— backwards	0 mm
— at the side	30 mm
— forwards	0 mm
• for live parts at 690 V	
— downwards	50 mm
— upwards	50 mm
— backwards	0 mm
— at the side	30 mm
— forwards	0 mm
Connections/ Terminals	
product function removable terminal for auxiliary and control circuit	No
type of electrical connection	
for main current circuit	screw-type terminals
arrangement of electrical connectors for main current circuit	Top and bottom
type of connectable conductor cross-sections	
• for main contacts	
— solid or stranded	2x (1 2,5 mm²), 2x (2,5 10 mm²)
 finely stranded with core end processing 	2x (1 2.5 mm²), 2x (2.5 6 mm²), 1x 10 mm²
at AWG cables for main contacts	2x (16 12), 2x (14 8)
 tightening torque for main contacts with screw-type terminals 	2 2.5 N·m
design of screwdriver shaft	Diameter 5 to 6 mm
size of the screwdriver tip	Pozidriv 2
design of the thread of the connection screw	
for main contacts	M4
Safety related data	
B10 value	
with high demand rate acc. to SN 31920	5 000
proportion of dangerous failures	
 with low demand rate acc. to SN 31920 	50 %
with high demand rate acc. to SN 31920	50 %
failure rate [FIT]	
 with low demand rate acc. to SN 31920 	50 FIT

T1 value for proof test interval or service life acc. to IEC 61508	10 y
protection class IP on the front acc. to IEC 60529	IP20
touch protection on the front acc. to IEC 60529	finger-safe, for vertical contact from the front
display version for switching status	Handle

Certificates/ approvals

General Product Approval

For use in hazardous locations













For use in hazardous locations

Declaration of Conformity

Test Certificates

Marine / Shipping



Miscellaneous



Type Test
Certificates/Test
Report

Special Test Certificate



Marine / Shipping













other

Railway

Confirmation



Vibration and Shock

Confirmation

Further information

Information- and Downloadcenter (Catalogs, Brochures,...)

https://www.siemens.com/ic10

Industry Mall (Online ordering system)

https://mall.industry.siemens.com/mall/en/en/Catalog/product?mlfb=3RV2021-4BA10

Cax online generator

http://support.automation.siemens.com/WW/CAXorder/default.aspx?lang=en&mlfb=3RV2021-4BA10

 $Service \& Support \ (Manuals, \ Certificates, \ Characteristics, \ FAQs, ...)$

https://support.industry.siemens.com/cs/ww/en/ps/3RV2021-4BA10

Image database (product images, 2D dimension drawings, 3D models, device circuit diagrams, EPLAN macros, ...)

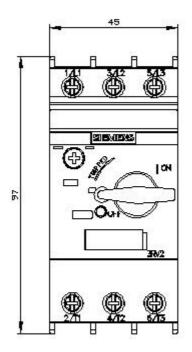
http://www.automation.siemens.com/bilddb/cax_de.aspx?mlfb=3RV2021-4BA10&lang=en

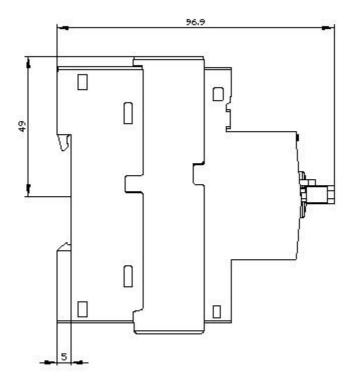
Characteristic: Tripping characteristics, I2t, Let-through current

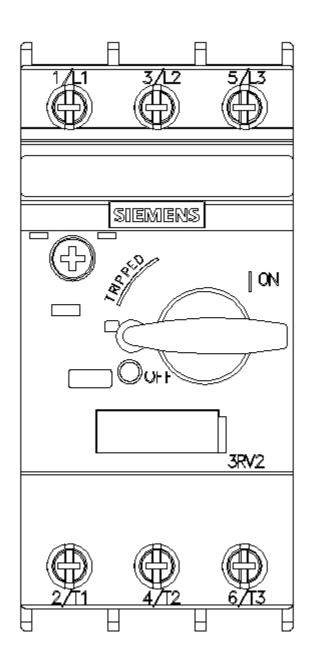
https://support.industry.siemens.com/cs/ww/en/ps/3RV2021-4BA10/char

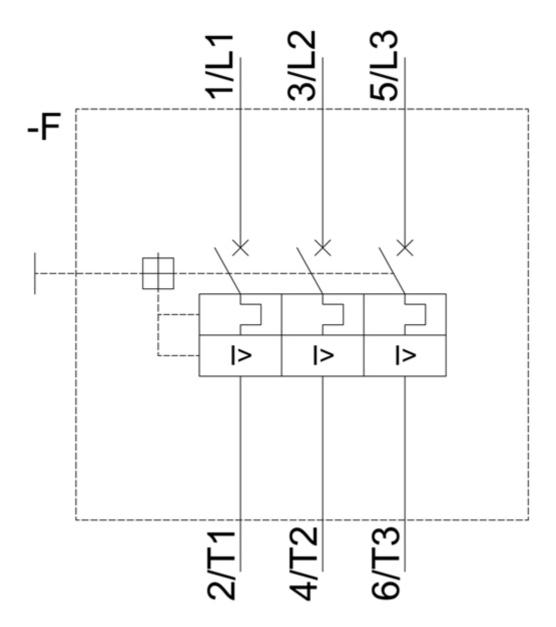
Further characteristics (e.g. electrical endurance, switching frequency)

http://www.automation.siemens.com/bilddb/index.aspx?view=Search&mlfb=3RV2021-4BA10&objecttype=14&gridview=view1









last modified: 12/15/2020 ☑